J. Phys. A: Math. Gen. 39 (2006) 4717-4721

doi:10.1088/0305-4470/39/17/S63

Hole crystallization in semiconductors

M Bonitz¹, V S Filinov^{1,2}, V E Fortov², P R Levashov² and H Fehske³

¹ Institut f
ür Theoretische Physik und Astrophysik, Christian-Albrechts-Universit
ät Kiel, 24098 Kiel, Germany

² Institute for High Energy Density, Russian Academy of Sciences, Izhorskay 13/19, Moscow 127412, Russia

³ Institut für Physik, Universität Greifswald, 17487 Greifswald, Germany

Received 11 September 2005, in final form 9 December 2005 Published 7 April 2006 Online at stacks.iop.org/JPhysA/39/4717

Abstract

When electrons in a solid are excited to a higher energy band they leave behind a vacancy (hole) in the original band which behaves like a positively charged particle. Here we predict that holes can spontaneously order into a regular lattice in semiconductors with sufficiently flat valence bands. The critical hole to electron effective mass ratio required for this phase transition is found to be of the order of 80.

PACS numbers: 52.27.-h, 52.25.-b

(Some figures in this article are in colour only in the electronic version)

Motivation

More than seven decades ago, Wigner predicted the existence of a crystalline state of the electron gas in metals at low densities—the electron Wigner crystal [1]. Since then, there has been an active search for this strong correlation phenomenon in many fields. Finally, crystallization of electrons was observed on the surface of helium droplets [2], and it is predicted to occur in semiconductor quantum dots [3]. There are also predictions of electron crystallization in semiconductor heterostructures in the presence of a strong magnetic field (which acts in favour of electron localization) but there is so far no conclusive confirmation. The necessary condition for the existence of a crystal in these *one-component plasmas* (OCP) is that the mean Coulomb interaction energy, e^2/\bar{r} (\bar{r} denotes the mean inter-particle distance), exceeds the mean kinetic energy (thermal energy $\frac{3}{2}k_{\rm B}T$ or Fermi energy $E_{\rm F}$ in classical or quantum plasmas, respectively) by a large factor $\Gamma^{\rm cr}$ which, in a classical OCP, is given by 175 [2, 4]. In a quantum OCP at zero temperature, the coupling strength is measured by the Brueckner parameter, $r_{\rm s} \equiv \bar{r}/a_{\rm B}$ ($a_{\rm B}$ denotes the effective Bohr radius), the critical value of which is $r_{\rm cr}^{\rm cr} \approx 100$ [5].

On the other hand, Coulomb crystallization has been observed in *neutral two-component* plasmas (TCP), e.g. in colloidal and dusty plasmas [6–9]. Besides these classical TCP crystals,

0305-4470/06/174717+05\$30.00 © 2006 IOP Publishing Ltd Printed in the UK

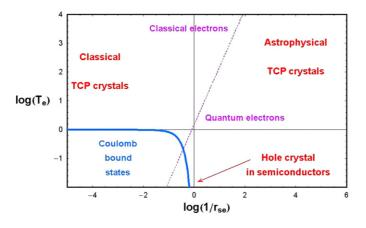


Figure 1. Location of the classical and quantum TCP crystals and of the hole crystal in the density–temperature plane (qualitative picture).

it is thought that in the interior of white dwarf stars and in the crust of neutron stars there exist crystals of bare carbon, oxygen and iron nuclei which are embedded into an extremely dense degenerate Fermi gas of electrons, see e.g. [10]. No such *quantum TCP crystals* have been observed in the laboratory, despite early suggestions [11]. It is, therefore, of high interest to analyse the necessary conditions for the existence of Coulomb crystals in a two-component plasma to understand in which other TCP systems crystallization is possible, which is the aim of the present paper.

Criterion for the occurrence of a hole crystal

A qualitative phase diagram which shows the location of the mentioned TCP crystals is shown in figure 1. Note that these Coulomb crystals are very different from the common crystals observed in classical ionic systems such as salts (e.g. NaCl) or metals which cannot be described in terms of a simple coupling parameter. The properties of the latter systems depend on the microscopic structure of the ionic constituents (electronegativity, in the case of salts, and band structure, in the case of metals, etc). Here we will concentrate on plasma-like systems which involve point-like ions (not containing deeply bound electrons).

We consider a locally neutral macroscopic system of electrons (e) and holes (h). The equilibrium state is characterized by the dimensionless electron temperature $T_e = 3k_BT/2E_B$ and the mean inter-electron distance $r_{se} = \bar{r}_e/a_B$, where $E_B = \frac{e^2}{4\pi\epsilon_0\epsilon_r}\frac{1}{2a_B}$ denotes the exciton binding energy, $a_B = \frac{\hbar^2}{m_r}\frac{4\pi\epsilon_0\epsilon_r}{e^2}$ is the exciton Bohr radius, and ϵ_r and m_r are the background dielectric constant and the reduced mass, respectively $(m_r^{-1} = m_h^{-1}(1 + M))$. The dimensionless density is given by $na_B^3 = 3/(4\pi r_{se}^3)$. In addition to these parameters which also characterize an OCP, the state of the electron–hole plasma is characterized by the mass ratio $M = m_h/m_e$.

The condition for a hole crystal in a TCP follows from the OCP crystal condition, $r_{\rm sh} \ge r_{\rm s}^{\rm cr}$, after rescaling \bar{r} and $a_{\rm B}$ by taking into account the mass ratio yielding $(M + 1)r_{\rm se} \ge r_{\rm s}^{\rm cr}$. This Coulomb crystal of holes will survive in the presence of electrons only if holes do not form bound states, as this would drastically reduce the correlation energy of the holes, thus eventually reducing the coupling strength below the critical level necessary for crystallization. At zero temperature, bound states break up due to pressure ionization at

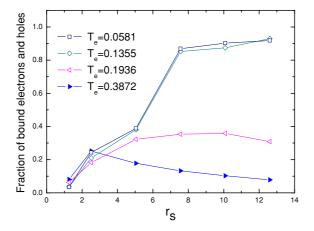


Figure 2. PIMC simulation results for the electron-hole bound state fraction (including excitons and biexcitons) in a 3d semiconductor (M = 40) versus inverse density for several temperatures given in the figure.

densities above the Mott density, i.e. $r_{se} \leq r_s^{Mott} \approx 1.2$. This has been confirmed by firstprinciple path integral Monte Carlo (PIMC) simulations [12]. As the numerical data in figure 2 confirm, at $r_{se} \leq 1.2$ less than 10% of the holes are bound in excitons and biexcitons. With increasing temperature, ionization becomes possible at lower density which we indicate by a monotonically decreasing function $1/r_s^{Mott}(T_e)$ which vanishes when $T_e \rightarrow 1$ because there thermal ionization prevails.

Critical mass ratio for the hole crystal

Combining the above expression for r_{se} with the existence of pressure ionization yields the *criterion for the existence of a TCP crystal* in the presence of a neutralizing background of *quantum electrons* as

$$M \ge M^{\rm cr}(T_{\rm e}) = \frac{r_{\rm s}^{\rm cr}}{r_{\rm s}^{\rm Mot}(T_{\rm e})} - 1, \tag{1}$$

which exists in a finite electron density range $[n^{(1)}, n^{(2)}]$ given by

$$n^{(1)}(T_{\rm e}) = \frac{3}{4\pi} \left[\frac{1}{r_{\rm se}^{\rm Mott}(T_{\rm e})} \right]^3, \qquad n^{(2)}(T_{\rm e}) = n^{(1)}(T_{\rm e})K^3, \tag{2}$$

where $K = (M + 1)/(M^{cr} + 1)$. The crystal exists below a maximum temperature T^* , which is estimated by the crossing point of the classical and quantum asymptotics of an OCP crystal [3]: $T^* = 6(M + 1)/(\Gamma^{cr}r_s^{cr})$. According to equation (1), the critical hole to electron mass ratio is given by 83 at zero temperature. This value decreases with increasing temperature (due to the lower Mott density).

Of course, the critical mass ratio and the density and temperature limits carry some uncertainty arising from the uncertainty of the Mott density and the critical value of the Brueckner parameter. In fact, the transition from an exciton gas to a hole crystal may involve many intermediate states with liquid-like behaviour, e–h droplets (phase separation) [13], an analysis of which is beyond the present work. We estimate that these effects give rise to an uncertainty of the minimum density (Mott density), $n^{(1)}$, of the order of 30%. Further, the error of r_s^{cr} is about 20% [5], thus the critical parameters carry an uncertainty of about 50%.

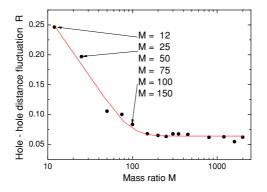


Figure 3. Mean-square relative hole-hole distance fluctuations (normalized to the mean interparticle distance) as a function of the mass ratio M for $T_e = 0.096$ and $r_s = 0.63$. Symbols are simulation results; the line is the best fit.

For particular systems, more accurate predictions are possible if the Mott parameter r_s^{Mott} is known, e.g. from computer simulations.

Simulation results

Note that the complex processes of interest pose an extreme challenge to the simulations: They must self-consistently include the full Coulomb interactions, exciton and biexciton formation in the presence of a surrounding plasma, pressure ionization and the quantum and spin properties of electrons and holes. We therefore have performed extensive direct fermionic path integral Monte Carlo (PIMC) simulations of a 3d e–h plasma which are based on our previous results for dense hydrogen–helium plasmas [14], e–h plasmas [13] and electron Wigner crystallization [3]. While the so-called sign problem prohibits PIMC simulations of the ground state of a fermion system, here we restrict ourselves to temperatures at the upper boundary of the hole crystal phase, i.e. $T_e = 0.06, \ldots, 0.2$. Studying mass ratios in the range of $M = 1, \ldots, 2000$ and densities corresponding to $r_{se} = 0.6, \ldots, 13$, the simulations cover a large variety of 3d Coulomb systems—from positronium, over typical semiconductors to hydrogen.

Our main results concern the relative distance fluctuations of holes shown in figure 3. Here we have fixed density and temperature in such a way that bound state formation is not possible and vary the mass ratio from hydrogen to e-h plasmas. At M = 2000, the distance fluctuations are small and they remain almost unchanged when M is reduced. Around M = 100, a drastic increase is observed which is a clear indication of spatial delocalization of the holes. In fact, analysing the microscopic configuration in the simulation box and the pair distribution functions [15] clearly confirms this interpretation. At large M, the holes form a crystal which is embedded into a high-density delocalized quantum electron gas. This crystal vanishes (melts) between M = 100 and M = 50 which is in very good agreement with the estimate of equation (1).

The predicted critical mass ratio is larger than in most conventional semiconductors. However, similar mass ratios have already been reported in intermediate valence semiconductors, such as Tm(Se, Te) [16]. For example, for M = 100 (using $\epsilon_r = 20$) the parameters are $n_e^{(1)}(0) = 1.2 \times 10^{20}$ cm⁻³, $n_e^{(2)}(0) = 2.1 \times 10^{20}$ cm⁻³ and $T^* \approx 9K$. Hole crystallization could be verified experimentally by means of neutron scattering.

Discussion

Let us briefly mention earlier discussions of the possibility of hole crystallization. This effect was first mentioned by Halperin and Rice [11] who mention that the original suggestion is due to Herring. First rough estimates of the critical hole to electron mass ratio were given by Abrikosov who found $M^{cr} = 100$ [17] and $M^{cr} = 50$ in his text book [18]. This estimate is, apparently, based on assuming a hole lattice constant of one exciton Bohr radius. In our first-principle simulations no such assumptions are made, but the results are surprisingly close (we find a maximum lattice constant of about $0.9a_B$ [15]). Abrikosov also stresses the favourable conditions a hole crystal would have for superconductivity. This is certainly one of the most interesting future questions, although our predictions for the critical temperature for the hole crystal seem to limit the prospects for high-temperature superconductivity in these materials. We also mention the recent estimate of $M^{cr} = 20$ by Saarela *et al* [19], who also predict the existence of a proton crystal. The latter was first observed in our simulations [20].

Acknowledgments

We acknowledge stimulating discussions with H DeWitt, M E Fisher and P Wachter and thank Yu Lozovik and A A Abrikosov for bringing to our attention [17, 18]. This work is supported by the Deutsche Forschungsgemeinschaft via TR 24 and SFB 652, the RAS program no 17 and grant no PZ-013-02 of the US CRDF.

References

- [1] Wigner E 1934 Phys. Rev. 46 1002
- [2] Grimes C C and Adams G 1979 Phys. Rev. Lett. 42 795
- [3] Filinov A V, Bonitz M and Lozovik Yu E 2001 Phys. Rev. Lett. 86 3851
- [4] DeWitt H et al 2001 Contrib. Plasma Phys. 41 251
- [5] Ceperley D M and Alder B J 1980 Phys. Rev. Lett. 45 566
- [6] Thomas H et al 1994 Phys. Rev. Lett. 73 652
- [7] Hayashi Y and Tachibana K 1994 Japan. J. Appl. Phys. 33 L804
- [8] Arp O, Block D, Piel A and Melzer A 2004 Phys. Rev. Lett. 93 165004
- [9] Ludwig P, Kosse S and Bonitz M 2005 *Phys. Rev.* E **71** 046403
- [10] For details, see e.g. Segretain L 1996 Astron. Astrophys. 310 485
- [11] Halperin B I and Rice T M 1968 Rev. Mod. Phys. 40 755
- [12] Fehske H, Filinov V S, Bonitz M and Fortov V E 2005 J. Phys.: Conf. Ser. 11 139
- [13] Filinov V S et al 2003 J. Phys. A: Math. Gen. 36 6069
- [14] Filinov V S, Bonitz M and Fortov V E 2000 JETP Lett. 72 245
- Filinov V S, Bonitz M, Ebeling W and Fortov V E 2001 *Plasma Phys. Control. Fusion* 43 743
 [15] Bonitz M, Filinov V S, Fortov V E, Levashov P R and Fehske H 2005 *Phys. Rev. Lett.* 95 235006
- Bucher B, Steiner P and Wachter P 1991 Phys. Rev. Lett. 67 2717
 Wachter P, Bucher B and Malar J 2004 Phys. Rev. B 69 0945021
 Wachter P 2001 Solid State Commun. 118 645
- [17] Abrikosov A A 1978 J. Less-Common Met. 62 451
- [18] Abrikosov A A 1988 Fundamentals of the Theory of Metals (Amsterdam: North-Holland)
- [19] Saarela M, Taipaleenmäki T and Kusmartsev V F 2003 J. Phys. A: Math. Gen. 36 9223
- [20] Filinov V S, Bonitz M and Fortov V E 2000 JETP Lett. 72 245 (2000 Pis' ma ZhETF 72 361)